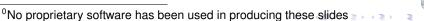
F28HS Hardware-Software Interface: Systems Programming

Hans-Wolfgang Loidl

School of Mathematical and Computer Sciences, Heriot-Watt University, Edinburgh



Semester 2 — 2023/24



Outline

- Lecture 1: Introduction to Systems Programming
- Lecture 2: Systems Programming with the Raspberry Pi
- Lecture 3: Memory Hierarchy
 - Memory Hierarchy
 - Principles of Caches
 - Lecture 4: Programming external devices
 - Basics of device-level programming
- Lecture 5: Exceptional Control Flow
 - Lecture 6: Computer Architecture
 - Processor Architectures Overview
 - Pipelining
- Lecture 7: Code Security: Buffer Overflow Attacks
- Lecture 8: Interrupt Handling
- 9 Lecture 9: Miscellaneous Topics
- Lecture 10: Revision



Lecture 3: Memory Hierarchy





Lec 3: Memory Hierarchy

Memory Hierarchy: Introduction

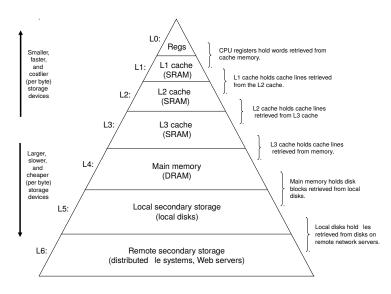
- Some fundamental and enduring properties of hardware and software:
 - ► Fast storage technologies cost more per byte, have less capacity, and require more power (heat!).
 - ▶ The gap between CPU and main memory speed is widening.
 - Well-written programs tend to exhibit good locality.
- These fundamental properties complement each other beautifully.
- They suggest an approach for organizing memory and storage systems known as a memory hierarchy.



Memory Hierarchy

- Our view of the main memory so far has been a flat one, ie.
- access time to all memory locations is constant.
- In modern architecture this is not the case.
- In practice, a memory system is a hierarchy of storage devices with different capacities, costs, and access times.
- CPU registers hold the most frequently used data.
- Small, fast cache memories nearby the CPU act as staging areas for a subset of the data and instructions stored in the relatively slow main memory.
- The main memory stages data stored on large, slow disks, which
 in turn often serve as staging areas for data stored on the disks or
 tapes of other machines connected by networks

Caches and Memory Hierarchy





Discussion

As we move from the top of the hierarchy to the bottom, the devices become slower, larger, and less costly per byte.

The main idea of a memory hierarchy is that storage at one level serves as a cache for storage at the next lower level.

Using the different levels of the memory hierarchy efficiently is crucial to achieving high performance.

Access to levels in the hierarchy can be explicit (for example when using OpenCL to program a graphics card), or implicit (in most other cases).



Lec 3: Memory Hierarchy

The importance of the memory hierarchy

 For the programmer this is important because data access times are very different:

Register: 0 cyclesCache: 1–30 cycles

► Main memory: 50–200 cycles

 We want to store data that is frequently accessed high in the memory hierarchy



Locality

- Principle of Locality: Programs tend to use data and instructions with addresses near or equal to those they have used recently
- Temporal locality: Recently referenced items are likely to be referenced again in the near future.
- Spatial locality: Items with nearby addresses tend to be referenced close together in time



Locality Example: sum-over-array

```
ulong count; ulong sum;
for (count = 0, sum = 0; count<n; count++)
   sum += arr[count];
res1->count = count;
res1->sum = sum;
res1->avg = sum/count;
```

Data references

- Reference array elements in succession (stride-1 reference pattern). spatial locality temporal locality
- Reference variable sum each iteration.

Instruction references

- Reference instructions in sequence.
- Cycle through loop repeatedly.

spatial locality spatial locality



Importance of Locality

Being able to look at code and get a qualitative sense of its locality is a key skill for a professional programmer!

Which of the following two version of sum-over-matrix has better locality (and performance):

Traversal by rows:

```
int i, j; ulong sum;
for (i = 0; i < n; i++) for (j = 0; j < n; j++)
   sum += arr[i][i];
```

Traversal by columns:

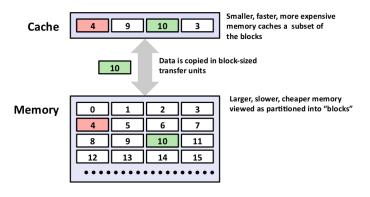
```
int i, j; ulong sum;
for (i = 0; i < n; i++) for (i = 0; i < n; i++)
                           sum += arr[i][i];
```



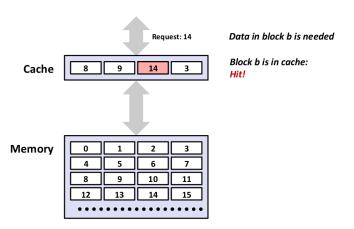
Caches

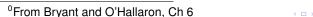
- Cache: A smaller, faster storage device that acts as a staging area for a subset of the data in a larger, slower device.
- Fundamental idea of a memory hierarchy:
 - For each k, the faster, smaller device at level k serves as a cache for the larger, slower device at level k + 1.
- Why do memory hierarchies work?
 - Because of locality, programs tend to access the data at level k more often than they access the data at level k + 1.
 - ▶ Thus, the storage at level k + 1 can be slower, and thus larger and cheaper per bit.
- Big Idea: The memory hierarchy creates a large pool of storage that costs as much as the cheap storage near the bottom, but that serves data to programs at the rate of the fast storage near the top.

General Cache Concepts



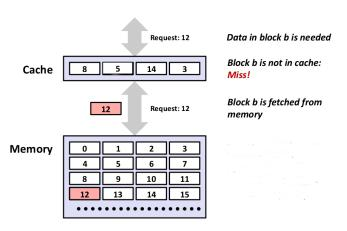
General Cache Concepts: Hit

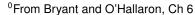






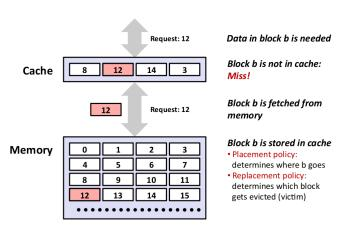
General Cache Concepts: Miss







General Cache Concepts: Miss





⁰From Bryant and O'Hallaron, Ch 6

Types of Cache Misses

Cold (compulsory) miss:

Cold misses occur because the cache is empty.

Conflict miss:

- Most caches limit blocks at level k+1 to a small subset (sometimes a singleton) of the block positions at level k.
 - ★ E.g. Block i at level k+1 must be placed in block (i mod 4) at level k.
- Conflict misses occur when the level k cache is large enough, but multiple data objects all map to the same level k block.
 - ★ E.g. Referencing blocks 0, 8, 0, 8, 0, 8, ... would miss every time.

• Capacity miss:

 Occurs when the set of active cache blocks (working set) is larger than the cache.



Lec 3: Memory Hierarchy

Examples of Caching in the Memory Hierarchy

Cache Type	What is Cached?	Where is it Cached?	Latency (cycles)	Managed By
Registers	4-8 bytes words	CPU core	0	Compiler
TLB	Address translations	On-Chip TLB	0	Hardware
L1 cache	64-bytes block	On-Chip L1	1	Hardware
L2 cache	64-bytes block	On/Off-Chip L2	10	Hardware
Virtual Memory	4-KB page	Main memory	100	Hardware + OS
Buffer cache	Parts of files	Main memory	100	os
Disk cache	Disk sectors	Disk controller	100,000	Disk firmware
Network buffer cache	Parts of files	Local disk	10,000,000	AFS/NFS client
Browser cache	Web pages	Local disk	10,000,000	Web browser
Web cache	Web pages	Remote server disks	1,000,000,000	Web proxy server



⁰From Bryant and O'Hallaron, Ch 6

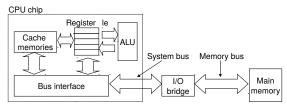
Summary

- The speed gap between CPU, memory and mass storage continues to widen.
- Well-written programs exhibit a property called locality.
- Memory hierarchies based on caching close the gap by exploiting locality.



Principles of Caches

- Cache memories are small, fast SRAM-based memories managed automatically in hardware.
 - Hold frequently accessed blocks of main memory
- CPU looks first for data in caches (e.g., L1, L2, and L3), then in main memory.
- Typical system structure:



ARM Cortex A7 Cache Hierarchy

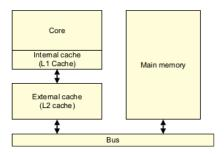


Figure 8-1 A basic cache arrangement

A cache is a small, fast block of memory that sits between the core and main memory. It holds copies of items in main memory. Accesses to the cache memory happen significantly faster than those to main memory. Because the cache holds only a subset of the contents of main memory, it must store both the address of the item in main memory and the associated data. Whenever the core wants to read or write a particular address, it will first look for it in the cache. If it finds the address in the cache, it will use the data in the cache, rather than having to perform an access to main memory. This significantly increases the potential performance of the system, by reducing the effect of slow external memory access times. It also reduces the power consumption of the system. NB: In many ARM-based systems, access to external memory with take 10s or 100s of cycles.

ARMv7-A Memory Hierarchy

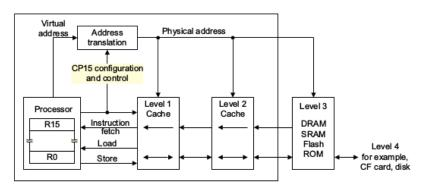


Figure A3-6 Multiple levels of cache in a memory hierarchy

See ARM Architcture Reference, Ch A3, Fig A3.6, p.157



Caching policies: direct mapping

- The caching policy determines how to map addresses (and their contents) in main memory to locations in the chache.
- Since the cache is much smaller, several main memory addresses will be mapped to the same cache location.
- The role of the caching policy is to avoid such clashes as much as possible, so that the cache can be used for most memory read/write operations.
- The simplest caching policy is a direct mapped cache:
 - each location in main memory always maps to a single location in the cache
 - this policy is simple to implement, and therefore requires little hardware
 - a weakness of the policy is, that if two frequently used memory addresses map to the same cache address, this results in a lot of cache misses ("cache thrashing")

Direct mapped cache

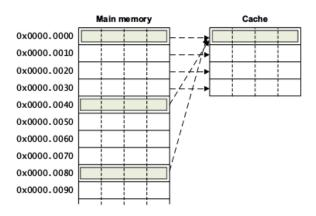


Figure 8-4 Direct mapped cache operation



Caching policies: set-associative

- To eliminate the weakness of the direct-mapped caches, a more flexible set-associative cache can be used.
- With this policy, one memory location can map to one of several ways in the cache.
- Conceptually, each way represents a slice of the cache.
- Therefore, a main memory address can be mapped to any of these slices in the cache.
- Inside one such slice, however, the location is fixed.
- If the system uses n such slices ("ways") it is called an n-way associative cache.
- This avoids cache thrashing in cases where no more than *n* frequently used variables (memory locations) occur.

NB: The ARM Cortex A7 uses a 4-way set associative data cache, with cache size of 32kB, and a cache line size of 8 words

Set-associative cache

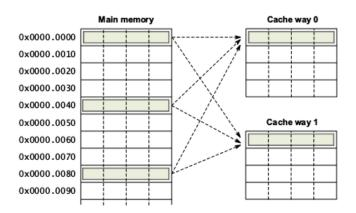


Figure 8-6 A 2-way set-associative cache



ARM cache features

Table 8-1 Cache features of Cortex-A series processors

	Processor						
	Cortex-A5	Cortex-A7	Cortex-A8	Cortex-A9	Cortex-A12	Cortex-A15	
L2 Cache	External	Integrated	Integrated	External	Integrated	Integrated	
L2 Cache size	-	128KB to 1MB ^a	0KB to 1MBa	-	256KB to 8MB	512KB to 4MI	
Cache Implementation (Data)	PIPT	PIPT	PIPT	PIPT	PIPT	PIPT	
Cache Implementation (Instruction)	VIPT	VIPT	VIPT	VIPT	VIPT	PIPT	
L1 Cache size (data) ^a	4K to 64Ka	8KB to 64KBa	16/32KB ^a	16KB/32KB/64KBa	32KB	32KB	
Cache size (Inst) ^a	4K to 64Ka	8KB to 64KBa	16/32KB ^a	16KB/32KB/64KB ^a	32KB or 64KB	32KB	
L1 Cache Structure	2-way set associative (Inst) 4-way set associative (Data)	2-way set associative (Inst) 4-way set associative (Data)	4-way set associative	4-way set associative (Inst) 4-way set associative (Data)	4-way set associative (Inst) 4-way set associative (Data)	2-way set associative (Inst) 2-way set associative (Data)	
L2 Cache Structure	-	8-way set associative	8-way set associative	-	16-way set associative	16-way associative	





ARM cache features

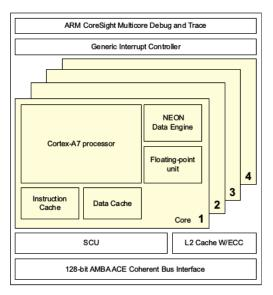
Table 8-1 Cache features of Cortex-A series processors (continued)

	Processor							
	Cortex-A5	Cortex-A7	Cortex-A8	Cortex-A9	Cortex-A12	Cortex-A15		
Cache line (words)	8	8	16	8	-	16		
Cache line (bytes)	32	64	64	32	64	64		
Error protection	None	None	L2 ECC	None	L1 None, L2 ECC	Optional for L and L2		

a. Configurable



ARM Cortex A7 Structure







Example: Cache friendly code

See the background reading material on the web page: Web aside on blocking in matrix multiplication



Summary: Memory Hierarchy

- In modern architectures the main memory is arranged in a hierarchy of levels ("memory hierarchy").
- Levels higher in the hierarchy (close to the processor) have fast access time but small capacity.
- Levels lower in the hierarchy (further from the processor) have slow access time but large capacity.
- Modern systems provide hardware (caches) and software (paging; configurable caching policies) support for managing the different levels in the hierarchy.
- The simplest caching policy uses direct mapping
- Modern ARM architectures use a more sophisticated set associative cache, that reduces "cache thrashing".
- For a programmer it's important to be aware of the impact of spatial and temporal locality on the performance of the program.
- Making good use of the cache can reduce runtime by a factor of ca. 3 as in our example of blocked matrix multiplication.